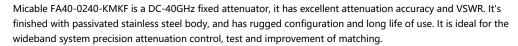
Model FA40-0240-KMKF Rev.A

DC-40GHz 2.92mm Fixed Attenuator; 40dB; 2W;



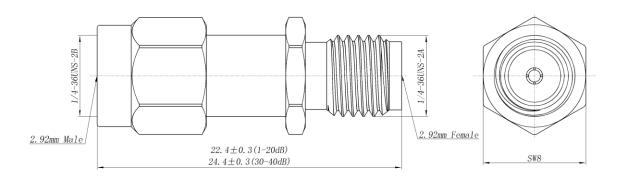


Specifications			All s	pecifications are subj	ect to change without notice at any time
Frequency Range	GHz	DC-18	18-26.5	26.5-40	
VSWR	:1(Max.)	1.25	1.3	1.35	
Attenuation	dB(Typ.)	40	40	40	
Attenuation Accuracy	dB(Max.)	-1~+1.3	-1~+1.3	-1~+1.5	
Impedance	50Ω				
Power	≤2W				
Durability	≥500 Cycles				
Weight	≤6g				
Dimension 1	Ф9.0x24.4 (mm)				
Interface	2.92mm [M] - 2.92mm [F]				
Outer Conductor	Stainless steel, passivated				
Center Conductor	BeCu / Brass, gold plating				
Dielectric	PEI				
Temperature	Operating: -55~+125°C				

Note 1. Unless otherwise specified, Decimal tolerance: $x.\pm0.3$

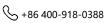
Outline Drawing













Model FA40-0240-KMKF Rev.A

DC-40GHz 2.92mm Fixed Attenuator; 40dB; 2W;

Typical Graph _____

@Ambient Temperature

